

# (BUG1E2) Active and Passive Voices

Created by Ima N. Kusmayanti and Florita D. Sari S1 Computational Science School of Computing Telkom University 2014



# Another way to recreate sentences is by changing the voice of a sentence.



#### 1. Active Sentence

#### 2. Passive Sentence

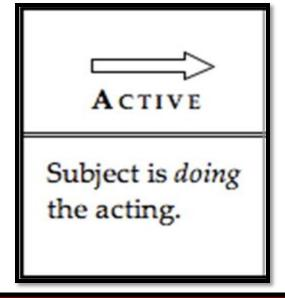


### Active Sentence



#### We use active voice when...

## We want to show the subject and the verb.

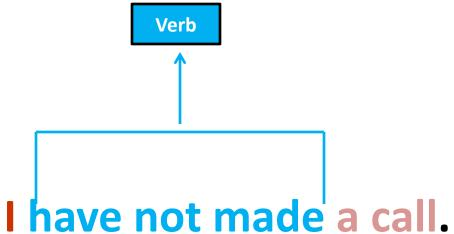





# Study the following sentences. Identify the Subject and the Verb.

- 1. I have not made a call.
- 2. The mobile sends the text message.
- 3. You lift the handset from the cradle.





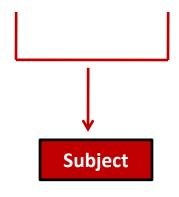






The mobile sends

2. The mobile sends the text message.










3. You lift the handset from the cradle.







#### Here are the active sentences.

1. I have not made a call.

2. The mobile sends the text message.

3. You lift the handset from the cradle.



# WARNING!

Retrieved from: http://www.crimesensemag.com/wp-content/uploads/2013/09/fraud\_warning\_600x250.png



#### Pay attention.

Imperative sentence is a sentence that gives a command.

It usually starts with a verb or an Verb. The Subject "you" is understood.



#### Study the following sentences.

You lift the handset from the cradle.



Lift the handset from the cradle.







#### Study the following sentences.

Lift the handset from the cradle.



Liftxthe handset from the cradle.







#### Study the following sentence.

1. I have not made a call.

2. Have not made a call.





#### Study the following sentence.

The mobile sends the text message.



sendxthe text message.



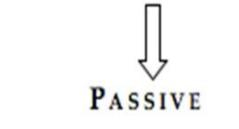


### Passive Sentence



#### We use passive voice when...

# We want to emphasize the object and the verb.



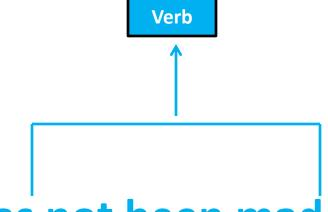
Subject is being acted upon, receiving the action.



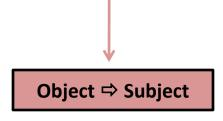
# Study the following sentences. Identify the Object and the Verb.

- 1. A call has not been made.
- 2. The text message is sent.
- 3. The handset is lifted from the cradle.





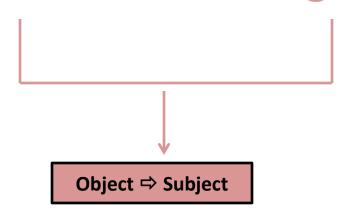
1. A call has not been made.







The text message is sent.

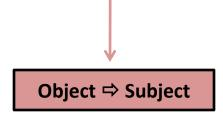








3. The handset is lifted from the cradle.







# Changing Active Sentence to Passive Sentence



## Study the changes.

**Active** 

I <u>have not</u> made a call.

**Passive** 

A call has not been made.





## Study the changes.

**Active** 

The mobile <u>sends</u> the text message.

**Passive** 

The text message is sent.





## Study the changes.

Active

You lift the handset from the cradle.

**Passive** 

The handset is lifted from the cradle.





# WARRING!

Retrieved from: http://www.crimesensemag.com/wp-content/uploads/2013/09/fraud\_warning\_600x250.png



#### Study the following sentences.

1. Ian feels sleepy.

Sleepy is felt by Ian.



#### Study the following sentences.

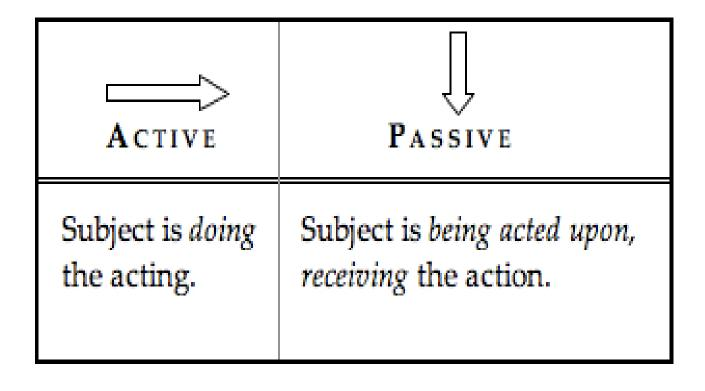
2. A special event occurred in LC building yesterday.

In LC building is occurred a special event yesterday.





## Now you have learned how to restructure sentences to become:





# Apply them in your writing experience!





#### References:

- 1. Fazio, Gene et.al. (1990). Practicing Paragraphs. Chicago: Hold, Rinehart, and Winston, Inc.
- 2. Greene, Anne E. (2013). Writing Science in Plain English. Chicago: The University of Chicago.
- 3. Jordan, R.R. (1999). Academic Writing Course. New York: Longman.
- 4. Kusmayanti, Ima N. (2014). *Basic English for ICT Engineering Students*. Bandung: Language Center Telkom University.
- 5. Kusmayanti, Ima N. (2012). *Communicative English for ICT Engineering Students*. Bandung: Dewa Ruchi.
- 6. Kusmayanti, Ima N. (2010). English for Academic Writing. Bandung: Institut Teknologi Telkom.
- 7. Oshima, A. & Hogue, Ann. (2005). Writing Academic English. New York: Longman.
- 8. Sari, Florita D. (2004). From Sentence to Essay. Bandung: STT Telkom.
- 9. (no author). (2010). *Active and Passive Diagram*. Retrieved on March 18<sup>th</sup>, 2014 from <a href="http://4.bp.blogspot.com/-osrnhW9khe8/T38vyJS9Q3I/AAAAAAAAAADE/OxR-WRvIfnA/s1600/active-and-passive-voice-diagram.jpg">http://4.bp.blogspot.com/-osrnhW9khe8/T38vyJS9Q3I/AAAAAAAAAAADE/OxR-WRvIfnA/s1600/active-and-passive-voice-diagram.jpg</a>